

# 36W AC-DC Medical-grade Wall-mounted Power Module ADA360K090S001A







### 1 Features

- Wide input voltage: the input working voltage range is 100-240VAC.
- Low power consumption: No-load <0.075W.
- High Energy Efficiency: Six levels of energy consumption, power efficiency up to 88%.
- High reliability: Comply with EN60601-1 CLASS II safety level and 2×MOPP insulation protection level, and pass CE.
- Flame retardant insulation:UL94V-0 flame retardant heat resistant material.
- Protection types:short circuit protection, over current protection, over voltage protection, and self-recovery.
- Convenient conversion: Adapt to five conversion plugs of British, Australian, European, American, and Chinese.

### 2 Applications

- Blood glucose meter
- Blood oxygen meter
- COVID-19 PCR test machine
- Household beauty device
- Physiotherapy equipment

## 3 Description

ADA360K090S001A is a wall-mounted power adapter with a single output. With 100 -240 VAC universal input voltage, it can continuously output any DC voltage of 9VDC. Provides five portable conversion plug options for British, Australian, European, American, and Chinese regulations to meet a variety of external power requirements.widely used in portable medical equipment.

### **Table of Contents**

	1
2 APPLICATIONS	
3 DESCRIPTION	1
4 NAMING CONVENTION	
5 SPECIFICATION	
5.1 INPUT PARAMETER 5.2 OUTPUT PARAMETER 5.3 ENVIRONMENT	3
5.4 PROTECTION FUNCTION 5.5 RELIABILITY	
5.6 SAFETY STANDARDS / DIRECTIVES	
5.7 EMC	5
5 TYPICAL APPLICATION CIRCUIT	
MECHANICAL SPECIFICATION	
B PRECAUTIONS FOR USE	8
9 REVISION HISTORY	9
owin technolog	
ONI	

#### **Naming Convention** 4

ADA360K090S001A:Output Voltage 9V Rated Power 36W AC / DC medical grade power adapter

	Product Code	AD=Isolated AC/DC; DD=Isolated DC/DC		
	Packaging Form	A=adapter; M=resin filled power module; P=PCB module		
XXX	Power Coding	First two digits multiplied by 10 to the power of the third digit		
	Application Level	C=commercial grade T=industrial grade K=medical grade S=harsh environment application		
XXX	Output Voltage	*10 <sup>-1</sup> V		
	Custom tag	S=standard product Z=customized product		
XXX	Product ID	001-999, used to identify different products of the same category		
	Major Upgrade Information	A-Z, fixed as A for the first mass production		

#### Specification 5

### 5.1 Input Parameter

5 Specification 5.1 Input Parameter		ical -	
Voltage Range		100~240 VAC	
Frequency Range		47~63Hz	
Input Current (Max.)		0.8A @ 115VAC, 0.5A @ 230VAC	
Efficiency (Typ.)		88%	
Standby Consumption	07	0.1W	
Impulse Current (Typ.)	109	30A @ 115VAC, 40A @ 230VAC	
Leakage Current (Typ.)	<u> </u>	0.1mA @ 264VAC, 60Hz	

### 5.2 Output Parameter

Output Voltage	9VDC
Voltage Tolerance	±5%
Output Current	4000mA
Rated Power (Max.)	36W
Line Regulation	±1% at full load
Max. Capacitive Load	7000uF
Load Regulation	±1%
Ripple & Noise	50mV (Typ.), 100mV (Max.)@20MHz
Frequency (Typ.)	65kHz
Hold up Time (Typ.)	15mS @ 100VAC 80mS @ 230VAC

**DWIN** Internet for your Professional, Creditable, Successful

#### 5.3 Environment

Operating Temperature	<b>-40 ~ +70</b> ℃	
Storage Temperature	-40 ~ +85℃	
Storage Humidity	95%RH (Max.)	
Power Derating	2.7%/℃ @ -40 ~ -25℃ 2.4%/℃ @ +50 ~ +70℃, 12VDC 2.7%/℃ @ +55 ~ +70℃	
Temperature Coefficient	±0.02%/°C	
Soldering Temperature	260±5℃ @ Wave Soldering, 5~10s 360±10℃ @ Manual Soldering, 3-5s	

#### **5.4 Protection Function**

Short Circuit	Long term short circuit, auto recovery.
Over Current	≥140%IO auto recovery
Over Voltage	≤22VDC @ 9V output
IEC Safety Class	CLASSII
Electric Shock Protection	2×MOPP @ primary to secondary

### 5.5 Reliability

MTBF

≥100,000H @ 25℃

### 5.6 Safety Standards / Directives

Medical safety		EN60601-1
CE	~~~~	Compliant
Isolation Voltage (Min.)	Input to Output	4000VAC @ 1 minute test and the leakage current is smaller than 5mA.

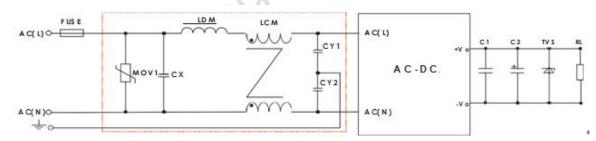
Professional, Creditable, Successful

E 7	
<b>J</b> ./	EMC

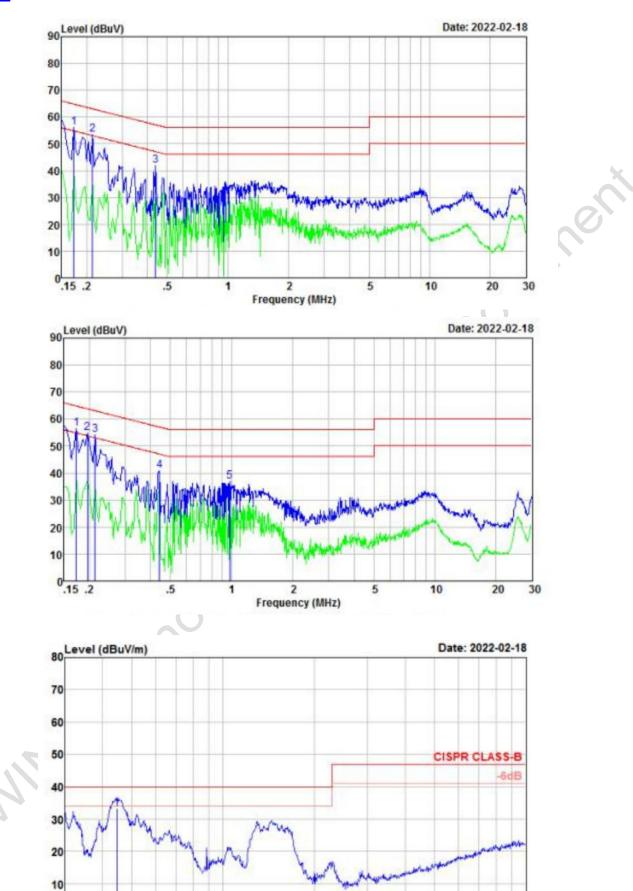
DWIN

EMI	Parameter	Standard	Test Level / Note
	Conducted emission	EN55011(CISPR11)/EN55032( CISPR32)	CLASS B
	Radiated emission	EN55011(CISPR11)/EN55032( CISPR32)	CLASS B
	Voltage flicker	EN61000-3-2	-
	Harmonic current	EN61000-3-2	-
	Parameter	Standard	Test Level / Note
EMS	Electrostatic Discharge	IEC/EN61000-4-2	±8KV/Contact ±15KV/Air
	Radiate Susceptibility	IEC/EN61000-4-3	10V/m
	Electrical Fast Transient burst	IEC/EN61000-4-4	±2 KV
	Surge	IEC/EN61000-4-5	±1 KV Professional/Family medicine
	Conducted Susceptibility	IEC/EN61000-4-6	10Vr.m.s
	Voltage Dips and Interruption	IEC/EN61000-4-11	0%, 70%

# 6 Typical Application Circuit



Note: EMC has higher requirements without any additional circuit.



030

50

100

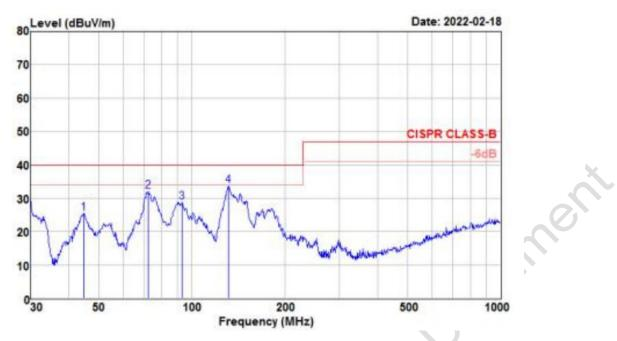
1000

200

Frequency (MHz)

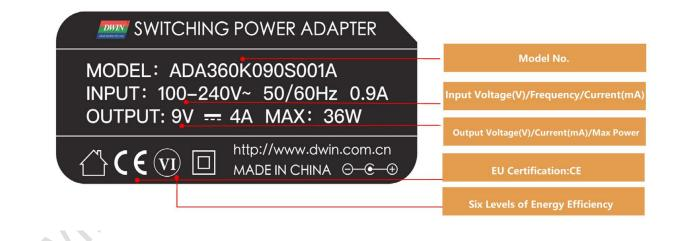
500



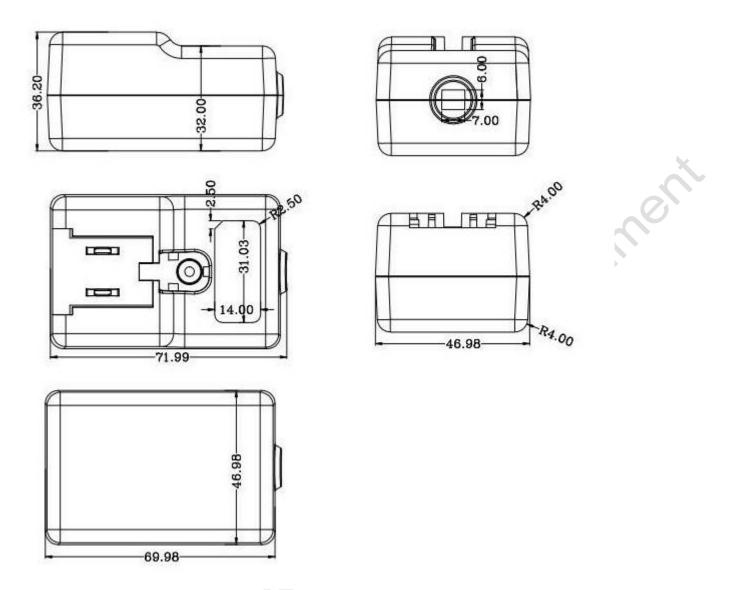


### 7 Mechanical Specification

Dimension	70*47*48mm
Enclosure Material	Black flame retardant and heat resistant plastics(UL94V-0)
Cooling mode	Natural air cooling
Power cable specifications	ul2464 × 22Awg * 1m, 5.5 * 2.5 straight head + magnetic ring + SR







### 8 Precautions for Use

Avoid using the equipment close to or stacked with other equipment, which may lead to improper operation. If it must be used close to or stacked, pay attention to observe and verify the equipment and other equipment to ensure normal operation.

The use of other accessories, sensors and cables provided by the equipment manufacturer may increase the electromagnetic radiation or reduce the immunity.

The distance between the portable radio frequency communication equipment and the equipment should not be greater than 30cm, otherwise the performance of the equipment may be reduced.

DWIN release professional, Creditable, Successful

### 9 Revision History

Version	Date	Description	Author
00	2021-04-20	First edition	Кауа
01	2023-05-26	Upgrade version	Kaya
0.	2024-08-29	Update MTBF Value	YML

Disclaimer: The product design is subject to alternation and improvement without prior notice.

Please contact us if you have any questions about the use of this document or our products, or if you would like

to know the latest information about our products:

- Customer Service Tel: +86 400 018 9008
- Customer Service Email: <u>dwinhmi@dwin.com.cn</u>
- DWIN Developer Forum: <u>https://forums.dwin-global.com/</u>

Thank you all for continuous support of DWIN, and your approval is the driving force of our progress!

#### **Important Disclaimer**

DWIN reserves the right to make any changes to product designs without prior notice.

Customers should ensure strictly adhering to all the relevant standards and requirements during the product application process, including but not limited to functional safety, information security, and regulatory provisions.

DWIN shall not bear any joint and several liability for any consequences that may arise from customers' adoption of DWIN products. In particular, for risks that may lead to significant property losses, environmental hazards, personal injury, or even death, especially in high-risk application areas such as military applications, flammable and explosive places, and life-saving medical equipment, customers should independently assess the risks and take corresponding preventive and protective measures. DWIN shall not bear any relevant responsibility.